

April 10, 2025

Regional Transit Authority

Finance Committee





The New Orleans Regional Transit Authority (RTA) hereby declares that, in accordance with La. R.S. 42:17.1 (A)(2)(a)-(c), a meeting will be held on Thursday, April 10, 2025, at 11:00 a.m. The agency's website streams the inperson meeting live, and mask-wearing is encouraged inside the boardroom.

This meeting is accessible to persons with disabilities. To help assure availability, modifications or accommodations linked to a disability must be requested 72 hours before the meeting or hearing. Please direct requests for public meeting accommodations to the Office of Board Affairs, 2817 Canal Street, NOLA 70119, or call 504-827-8341 or by email (rtaboard@rtaforward.org).





Written comments on any matter included on the agenda will be accepted in the following ways: 1) Submission of a Speaker Card on meeting day; 2) Electronically by email sent to: rtaboard@rtaforward.org prior to the meeting; or 3) By U.S. Mail send to 2817 Canal Street, Attention: Office of Board Affairs, New Orleans, LA 70119.





- 1. Call to Order
- 2. Roll Call





3. Consideration of Meeting Minutes

[Finance Meeting Minutes – March 13, 2025]



25-047



4. Committee Chairman's Report





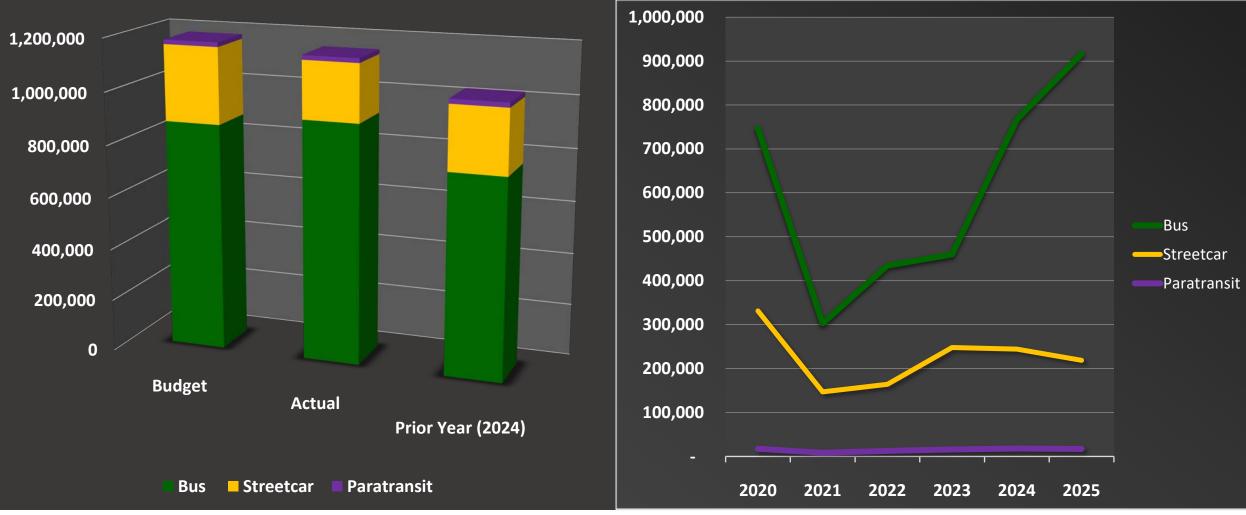
5. Chief Executive Officer's Report





6. Chief Financial Officer's Report





Ridership

Ridership in February increased by 22.9% when compared to January actuals. In February, total system ridership (bus, streetcar and paratransit) was 1.2M, compared to 938K for the previous month of January.





Farebox Recovery Rates 2025 vs. 2024

Fare revenue continues to offset a modest percentage of operating expenses as ridership continues to rebound. February's farebox recovery rate increased slightly from 7.6% to 8.2%, an increase of 0.6%.



FAREBOX RECOVERY RATES 2025 vs 2024

TOTAL OPERATING EXPENSES, FAREBOX REVENUE & FAREBOX

RECOVERY



FERRY- Farebox Recovery Rates 2025 vs. 2024

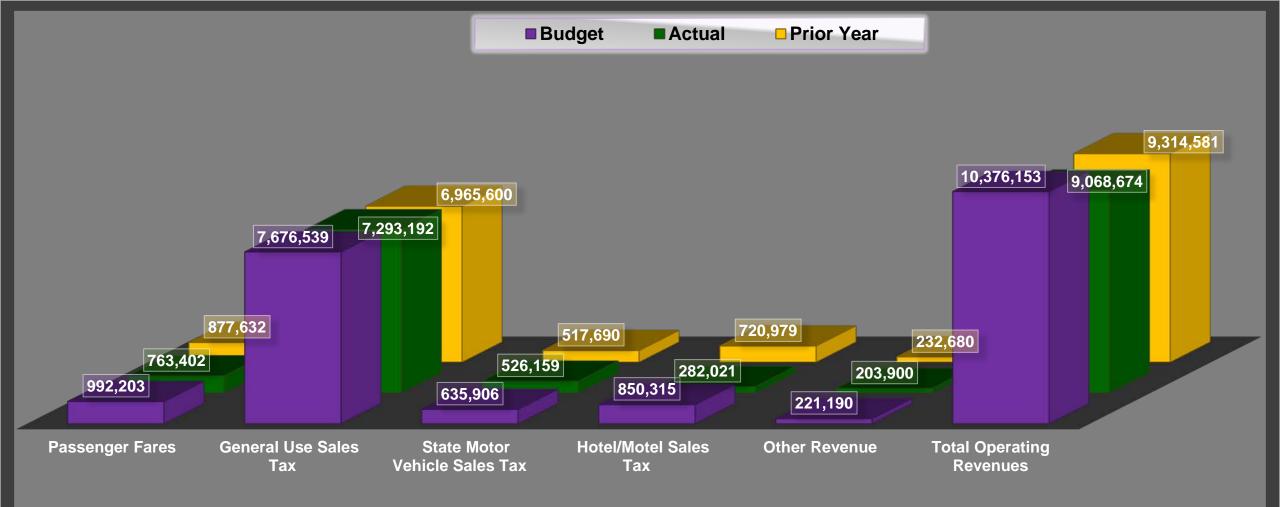
The decrease in farebox recovery to 5.1% in February from 6.2% in January is the result of a larger increase in operating expenses than the increase in fare revenues from the prior month. Fare revenues continue to offset a small percentage of operating costs.



February 2025 Summary of Sources

| SUMMARY OF SOURCES | | | | | | | | |
|-------------------------------------|------------|------------|-------------|----------|------------|-------------|--|--|
| | Budget | Actuals | \$ Change | % Change | YTD Budget | YTD Actuals | | |
| Sales Tax | 9,162,760 | 8,101,372 | (1,061,388) | -11.58% | 18,325,520 | 17,834,427 | | |
| Government Assistance | 2,342,727 | 1,758,664 | (584,063) | -24.93% | 4,685,454 | 3,501,917 | | |
| Sales Tax and Government Assistance | 11,505,487 | 9,860,036 | (1,645,451) | -14.30% | 23,010,974 | 21,336,344 | | |
| Passenger Fares | 992,203 | 763,402 | (228,801) | -23.06% | 1,984,406 | 1,450,925 | | |
| Other Operating Revenues | 221,190 | 203,900 | (17,290) | -7.82% | 442,380 | 376,249 | | |
| Subtotal Transit Operations | 1,213,393 | 967,302 | (246,091) | -20.28% | 2,426,786 | 1,827,174 | | |
| Total Operating Revenues | 12,718,880 | 10,827,338 | (1,891,542) | -14.87% | 25,437,760 | 23,163,518 | | |
| Capital Funding | 5,275,772 | 460,907 | (4,814,865) | -91.26% | 10,551,544 | 3,133,505 | | |
| Investment Income | 131,239 | 72,742 | (58,497) | 100.00% | 262,478 | 175,783 | | |
| Subtotal Capital and Bond Resources | 5,407,011 | 533,649 | (4,873,362) | -90.13% | 10,814,022 | 3,309,288 | | |
| Total Revenue | 18,125,891 | 11,360,987 | (6,764,904) | -37.32% | 36,251,782 | 26,472,806 | | |
| Operating Reserve | 0 | (273,466) | (273,466) | -100.00% | 0 | 1,874,846 | | |
| Total Sources | 18,125,891 | 11,087,521 | (7,038,370) | -38.83% | 36,251,782 | 28,347,652 | | |

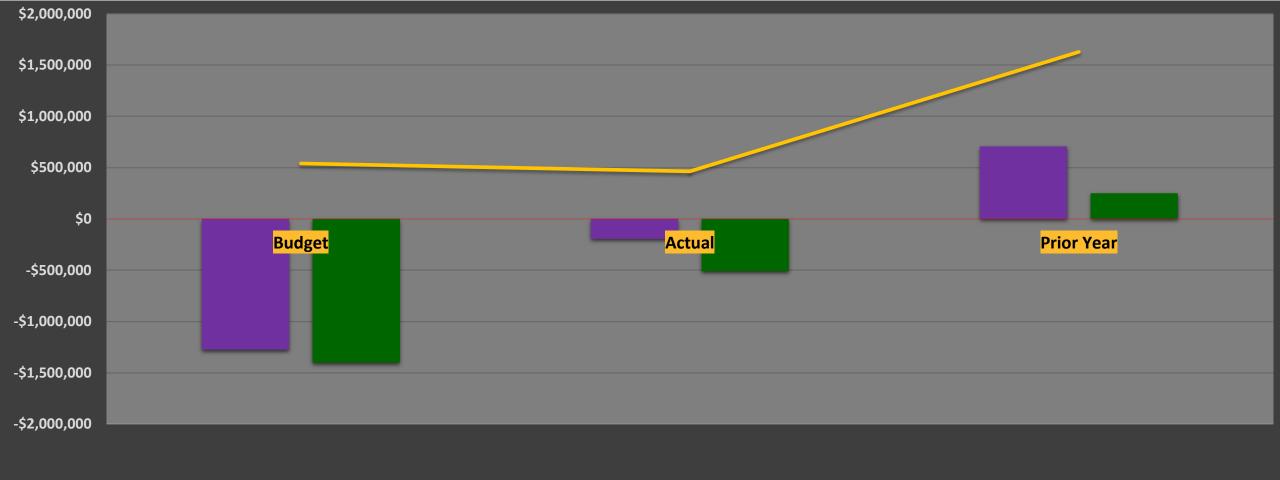




Operating Revenues (Budget, Actual & Prior Year)

RTA's two largest revenue sources are General Use Sales Tax (\$7.3M) and Passenger Fares (\$763K). The two combined make up 88.8% or \$8.1M of total revenue. Overall, total operating revenues for the month of February are \$9.1M.





Net Operating Revenue Met Revenue (Before Gov't. Asst.) —Net Revenue (After Gov't. Asst.)

Net Revenues (Before and After Government Assistance)

Net Revenue (Before Government Assistance) is -\$510K for the month of February. After applying the month's \$1.8M in Government Operating Assistance, Net Revenue is \$464K for the month of February.



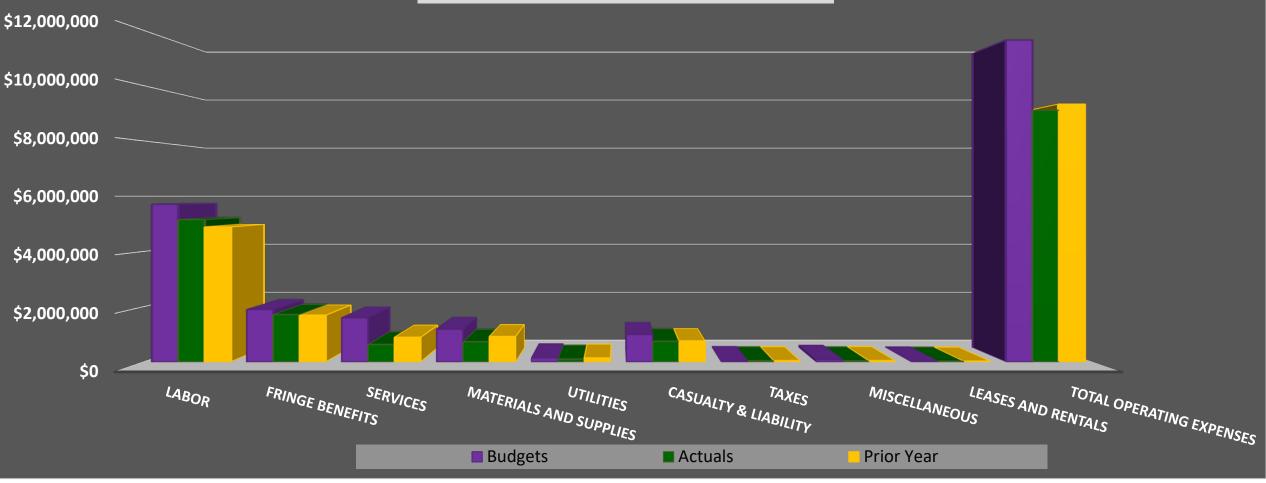


February 2025 Summary of Uses

| Summary of Uses | | | | | | | |
|----------------------|------------|------------|-----------|----------|------------|-------------|--|
| | Budget | Actuals | \$ Change | % Change | YTD Budget | YTD Actuals | |
| Transit Operations | 11,649,552 | 9,262,375 | 2,387,177 | 20.49% | 23,299,104 | 18,371,718 | |
| TMSEL Legacy Costs | 126,694 | 316,185 | (189,491) | -149.57% | 253,388 | 463,559 | |
| Maritime Costs | 401,915 | 784,699 | (382,784) | 0.00% | 803,830 | 976,057 | |
| Capital Expenditures | 5,275,772 | 464,804 | 4,810,968 | 91.19% | 10,551,544 | 3,137,402 | |
| Debt Service | 671,958 | 259,458 | 412,500 | 61.39% | 1,343,916 | 5,398,916 | |
| Total Expenditures | 18,125,891 | 11,087,521 | 7,038,370 | 38.83% | 36,251,782 | 28,347,652 | |
| Operating Reserve | 0 | 0 | 0 | 0.00% | 0 | 0 | |
| Total Uses | 18,125,891 | 11,087,521 | 7,038,370 | 38.83% | 36,251,782 | 28,347,652 | |



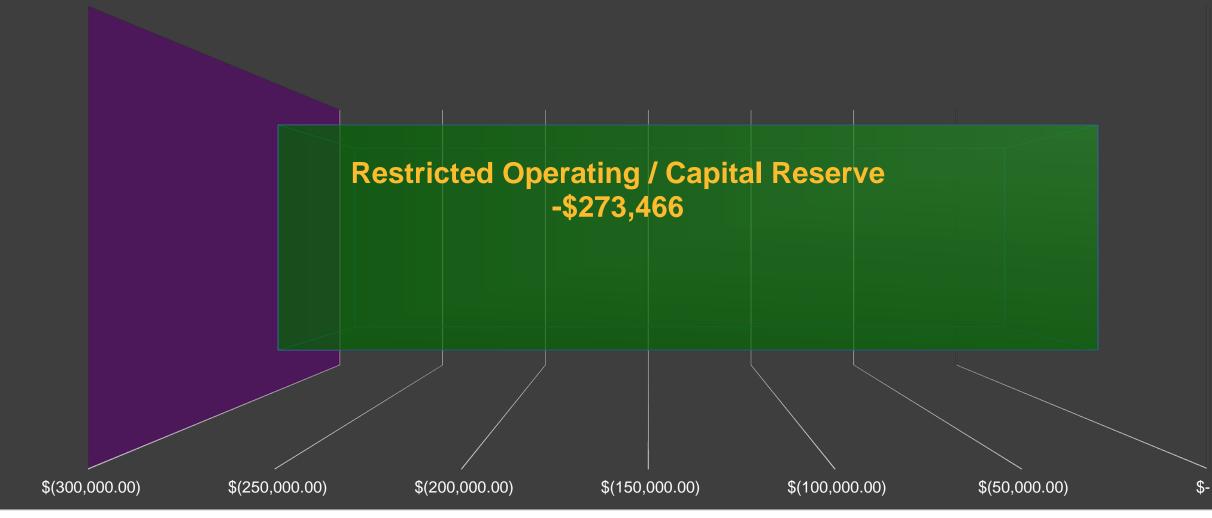
Operating Expenses (Actual - \$9,324,802)



Operating Expenses

Operating Expenses for the month of February are roughly \$9.3M. Labor and Fringe Benefits, the largest expenditure at \$6.6M, comprised 71.1% of this month's actual expenses. In total, Operating Expenses for the month of February show an increase of 1.7% from \$9.1M in January.





Operating Reserve

The negative variance that resulted from Net Revenue (After Government Assistance of approximately \$1.8M) reduced the Restricted Operating/Capital Reserve by \$273K, after the offset of \$259K in Debt Service.





Procurement

Purchase Orders Less than \$100K (March 1, 2025 – March 31, 2025)

| Order | Supplier | Cost Center Code | Cost Center Description | Account | Creation Date | Description | Purchase Order Amount |
|------------|--------------------------------|---------------------|-------------------------|---------------------------------------|------------------|--|--------------------------|
| RTAP_01267 | ΝΑΡΑ | 4300 | Maintenance | 01-0000-00-1302-000-00-00-00000-00000 | 3/5/25 | vehicle repairs and parts | \$1,672.56 |
| RTAP_01268 | NULITE ELECTRICAL WHOLES | 2843 | Infrastructure - TBD | 01-2843-99-8620-123-01-00-00000-00000 | 3/5/25 | materials and supplies | \$2,781.00 |
| RTAP_01269 | GRAINGER (2) | 2843 | Infrastructure - TBD | 01-0000-00-1302-000-00-00-00000-00000 | 3/5/25 | materials and supplies | \$1,092.60 |
| RTAP_01270 | ULINE INC | 2843 | Infrastructure - TBD | 01-2843-99-8620-123-01-00-00000-00000 | 3/5/25 | materials and supplies | \$2,934.27 |
| RTAP_01272 | SWIPE RESOURCES LLC | 4300 | Maintenance | 01-4300-02-8510-061-01-00-00000-00000 | 3/5/25 | Freon Cylinders | \$4,304.00 |
| RTAP_01273 | ANCHOR BRAKE SHOE COMPANY | 0000 | Unspecified | 01-0000-00-1302-000-00-00-00000-00000 | 3/6/25 | Locomotive Brake Shoes | \$20,160.00 |
| RTAP_01274 | OPTERRA SOLUTIONS INC | 4300 | Maintenance | 01-4300-99-7570-121-03-00-00000-00000 | 3/6/25 | Weed Control Services | \$13,200.00 |
| RTAP_01275 | PHOENIX MINING EQUIPMENT | 4300 | Maintenance | 01-4300-99-8640-141-03-00-00000-00000 | 3/6/25 | Insulated Runner & Bronze Clips | \$3,000.00 |
| RTAP_01271 | GRAINGER (2) | 4300 | Maintenance | 01-4300-99-8640-141-03-00-00000-00000 | 3/6/25 | materials and supplies | \$2,891.50 |
| RTAP_01276 | EDDIE'S ACE HARDWARE | 2843 | Infrastructure - TBD | 01-2843-99-8620-123-01-00-00000-00000 | 3/7/25 | materials and supplies | \$240.00 |
| RTAP_01277 | HIGHLY SEASONED CATERING LLC | 7700 | Human Resources | 01-7700-02-9496-181-89-00-00000-00000 | 3/7/25 | employee transit day meals | \$10,436.00 |
| RTAP_01278 | STAR AUTO GLASS | 4500 | Paratransit Services | 01-4500-06-7490-061-05-00-00000-00000 | 3/10/25 | Windshields (Units 7400, 7405 & 7515) | \$2,141.40 |
| RTAP_01279 | AIR COOLED ENGINES INC. | 4300 | Maintenance | 01-4300-06-8630-091-00-00-00000-00000 | 3/10/25 | Light Tower Machin Radiator & Mount | \$699.60 |
| RTAP_01280 | TRI-STATE REFRIGERATION | 4300 | Maintenance | 01-4300-02-7410-061-01-00-00000-00000 | 3/10/25 | equipment repairs and maintenance | \$2,092.27 |
| RTAP_01281 | RELIABLE TRANSMISSION SERV INC | 4300 | Maintenance | 01-4300-02-7310-061-01-00-00000-00000 | 3/11/25 | vehicle repairs and parts | \$11,396.10 |
| RTAP_01282 | GOODYEAR TIRE & RUBBER CO | 4300 | Maintenance | 01-4300-06-7580-091-00-00-00000-00000 | 3/11/25 | vehicle repairs and parts | \$923.41 |
| RTAP_01283 | LAMARQUE FORD | 4300 | Maintenance | 01-4300-06-8630-091-00-00-00000-00000 | 3/11/25 | vehicle repairs and parts | \$1,342.60 |
| RTAP_01284 | ΝΑΡΑ | 4300 | Maintenance | 01-4300-02-8510-061-01-00-00000-00000 | 3/11/25 | vehicle repairs and parts | \$2,092.15 |
| RTAP_01285 | D & S STEERING SERVICE INC | 4300 | Maintenance | 01-4300-02-8510-061-01-00-00000-00000 | 3/11/25 | vehicle repairs and parts | \$2,800.00 |
| RTAP_01286 | COMMUNITY COFFEE COMPANY LLC | 5100 | Chief Financial Officer | 01-5100-02-8570-175-00-00-00000-00000 | 3/11/25 | materials and supplies | \$5,500.00 |
| RTAP_01287 | ALLDATA LLC | 2900 | Information Tech | 01-2900-02-7140-170-05-00-00000-00000 | 3/11/25 | paratransit veh data repair subscription (5/25-5/26) | \$1,500.00 |
| RTAP_01288 | TMG INDUSTRIAL | 4300 | Maintenance | 01-4300-06-8620-121-13-00-00000-00000 | 3/11/25 | Rock & Dirt Screen for Streetcar Maintenance) | \$6,999.00 |
| RTAP_01290 | ELECTRICAL SALES CORPORATION | 2900 | Information Tech | 01-2900-02-7140-170-89-00-00000-00000 | 3/11/25 | maintenance renewal | \$3,368.00 |
| RTAP_01291 | MODEL1 | 4500 | Paratransit Services | 01-4500-06-8510-061-05-00-00000-00000 | 3/13/25 | vehicle repairs and parts | \$771.60 |
| RTAP_01292 | GRAINGER (2) | 4300 | Maintenance | 01-4300-99-8640-061-03-00-00000-00000 | 3/13/25 | vehicle repairs and parts | \$2,051.20 |
| RTAP_01293 | ACADIAN CYPRESS & HARDWOOD | 4300 | Maintenance | 01-4300-16-8650-061-03-00-00000-00000 | 3/13/25 | materials and supplies | \$1,040.60 |
| RTAP_01294 | ΝΑΡΑ | 4300 | Maintenance | 01-4300-99-8640-061-03-00-00000-00000 | 3/13/25 | vehicle repairs and parts | \$675.86 |
| RTAP_01295 | IT Devices Online Inc. | 2900 | Information Tech | 01-2900-02-7590-170-00-00-00000-00000 | 3/13/25 | maintenance renewal | \$43,508.82 |



Procurement

Purchase Orders Less than \$100K (March 1, 2025 – March 31, 2025)

| Order | Supplier | Cost Center Code | Cost Center Description | Account | Creation Date | Description | Purchase Order Amount |
|------------|------------------------------|---------------------|------------------------------|---------------------------------------|------------------|---|--------------------------|
| RTAP_01296 | Bethany Builders LLC | 0000 | Capital Projects | 01-0000-00-1501-000-00-00-00000-00000 | 3/13/25 | construction project | \$16,100.00 |
| RTAP_01297 | MODEL1 | 4500 | Paratransit Services | 01-4500-06-8510-061-05-00-00000-00000 | 3/13/25 | materials and supplies | \$1,343.94 |
| RTAP_01298 | TRANE US INC | 2843 | Infrastructure - TBD | 01-2843-99-7610-127-89-00-00000-00000 | 3/13/25 | equipment repairs and maintenance | \$788.00 |
| RTAP_01299 | VAUGHN'S POWER EQUIPMENT INC | 4300 | Maintenance | 01-4300-16-8640-121-03-00-00000-00000 | 3/14/25 | materials and supplies | \$18,413.83 |
| RTAP_01300 | MYTHICS LLC | 2900 | Information Tech | 01-2900-02-7140-171-00-00-00000-00000 | 3/17/25 | maintenance renewal | \$5,820.00 |
| RTAP_01301 | NEW FLYER OF AMERICA (2) | 4300 | Maintenance | 01-4300-02-8510-061-01-00-00000-00000 | 3/17/25 | vehicle repairs and parts | \$16,723.94 |
| RTAP_01302 | UNITED RENTALS | 2843 | Infrastructure - TBD | 01-2843-99-8620-125-00-00-00000-00000 | 3/18/25 | equipment rental | \$2,554.04 |
| RTAP_01303 | TRIO COMPRESSED AIR | 2843 | Infrastructure - TBD | 01-2843-99-8620-125-00-00-00000-00000 | 3/18/25 | materials and supplies | \$2,550.78 |
| RTAP_01304 | AIR NU INC | 2843 | Infrastructure - TBD | 01-2843-99-8620-125-00-00-00000-00000 | 3/18/25 | materials and supplies | \$677.50 |
| RTAP_01305 | NATIONAL ELECTRICAL CARBON | 4300 | Maintenance | 01-0000-00-1302-000-00-00-00000-00000 | 3/18/25 | Motor Brushes | \$2,361.00 |
| RTAP_01308 | SHERWIN-WILLIAMS | 2843 | Infrastructure - TBD | 01-2843-99-8620-125-00-00-00000-00000 | 3/19/25 | Super Paint INT (Satin) | \$403.04 |
| RTAP_01309 | GRAINGER (2) | 2843 | Infrastructure - TBD | 01-2843-99-8620-123-01-00-00000-00000 | 3/20/25 | materials and supplies | \$3,285.25 |
| RTAP_01310 | SCHINDLER SPRING COMPANY INC | 4300 | Maintenance | 01-0000-00-1302-000-00-00-00000-00000 | 3/20/25 | materials and supplies | \$5,583.00 |
| RTAP_01311 | GRAINGER (2) | 4300 | Maintenance | 01-4300-99-8640-061-03-00-00000-00000 | 3/20/25 | materials and supplies | \$1,150.04 |
| RTAP_01313 | ELERTS | 2900 | Information Tech | 01-2900-02-7140-166-00-00-00000-00000 | 3/20/25 | SaaS Subscription Renewal (4/17/25 - 4/16/26) | \$20,991.00 |
| RTAP_01314 | ABC PARTS SOURCE | 2843 | Infrastructure - TBD | 01-2843-99-8620-125-00-00-00000-00000 | 3/21/25 | materials and supplies | \$4,399.74 |
| RTAP_01315 | Efforts of Grace, Inc. | 2100 | Chief Executive Officer | 01-2100-02-7070-176-00-00-00000-00000 | 3/21/25 | professional services | \$25,000.00 |
| RTAP_01316 | VISIONTRON CORP. | 4300 | Maintenance | 01-4300-99-8640-166-03-00-00000-00000 | 3/24/25 | Barricades | \$15,800.00 |
| RTAP_01317 | START SMART LLC | 7300 | Civil Rights | 01-7300-02-7070-176-00-00-00000-00000 | 3/24/25 | professional services | \$23,750.00 |
| RTAP_01318 | TRIO COMPRESSED AIR | 2843 | Infrastructure - TBD | 01-2843-99-7610-127-89-00-00000-00000 | 3/24/25 | materials and supplies | \$489.00 |
| RTAP_01319 | ALLIED PAPER COMPANY (2) | 4300 | Maintenance | 01-4300-99-8640-124-00-00-00000-00000 | 3/24/25 | materials and supplies | \$2,929.95 |
| RTAP_01320 | NAPA (2) | 4300 | Maintenance | 01-4300-99-8640-061-03-00-00000-00000 | 3/24/25 | vehicle repairs and parts | \$675.86 |
| RTAP_01321 | DIXIE INDUSTRIES INC | 4300 | Maintenance | 01-4300-16-8510-061-03-00-00000-00000 | 3/24/25 | materials and supplies | \$1,892.00 |
| RTAP_01322 | HELM PAINT & SUPPLY INC | 4300 | Maintenance | 01-4300-04-8510-062-03-00-00000-00000 | 3/25/25 | Paint Supplies | \$1,245.58 |
| RTAP_01323 | CONVERGINT TECHNOLOGIES | 3300 | System Security & Emerg Prep | 01-3300-99-7660-161-00-00-00000-00000 | 3/25/25 | Canal St. Main Door Repair | \$3,907.86 |
| RTAP_01324 | GOODYEAR TIRE & RUBBER CO | 4300 | Maintenance | 01-4300-06-8120-081-00-00-00000-00000 | 3/25/25 | vehicle repairs and parts | \$994.99 |
| RTAP_01325 | GRAINGER (2) | 2843 | Infrastructure - TBD | 01-2843-99-8620-123-01-00-00000-00000 | 3/25/25 | materials and supplies | \$462.30 |
| RTAP_01326 | NEW FLYER OF AMERICA | 4300 | Maintenance | 01-4300-02-8510-062-01-00-00000-00000 | 3/25/25 | vehicle repairs and parts | \$8,879.65 |



Procurement

Purchase Orders Less than \$100K (March 1, 2025 – March 31, 2025)

| Order | Supplier | Cost Center Code | Cost Center Description | Account | Creation Date | Description | Purchase Order Amount |
|------------|-----------------------------|---------------------|-------------------------|---------------------------------------|------------------|---------------------------------------|--------------------------|
| RTAP_01327 | GLORY GLOBAL SOLUTIONS INC | 2600 | Revenue Collection | 01-2600-02-7460-111-00-00-00000-00000 | 3/26/25 | Coin Sorter Repairs | \$3,198.82 |
| RTAP_01328 | ΝΑΡΑ | 4300 | Maintenance | 01-4300-06-8640-091-00-00-00000-00000 | 3/26/25 | Truck Bed Liner | \$989.94 |
| RTAP_01329 | LAMARQUE FORD | 4300 | Maintenance | 01-4300-06-8630-091-00-00-00000-00000 | 3/26/25 | Vehicle #6575 Bumper & Hardware | \$437.28 |
| RTAP_01331 | BROOKVILLE EQUIPMENT CORP | 4300 | Maintenance | 01-4300-16-8510-061-03-00-00000-00000 | 3/27/25 | Vehicle Parts 2001 | \$9,168.88 |
| RTAP_01332 | STAR LOCK & KEY COMPANY INC | 2843 | Infrastructure - TBD | 01-2843-99-8620-125-00-00-00000-00000 | 3/28/25 | Storage Closet Door Handle Repair | \$750.00 |
| RTAP_01333 | TRANE US INC | 2843 | Infrastructure - TBD | 01-2843-99-7610-127-89-00-00000-00000 | 3/31/25 | equipment repairs and maintenance | \$3,623.00 |
| RTAP_01334 | GRAINGER (2) | 2843 | Infrastructure - TBD | 01-2843-99-8620-123-01-00-00000-00000 | 3/31/25 | Banding Bracket & Strapping Sealer | \$1,707.22 |
| RTAP_01335 | STAR GLASS INC | 4500 | Paratransit Services | 01-4500-06-7490-061-05-00-00000-00000 | 3/31/25 | Windshield (Units 7501, 7512 & 7514) | \$1,275.00 |
| RTAP_01336 | MODEL1 | 4500 | Paratransit Services | 01-4500-06-8510-061-05-00-00000-00000 | 3/31/25 | Vehicle Materials (Units 7507 & 7509) | \$1,905.07 |
| RTAP_01337 | GRAINGER (2) | 4300 | Maintenance | 01-4300-02-8640-061-01-00-00000-00000 | 3/31/25 | Supplies & Materials | \$725.68 |
| RTAP_01338 | LAMARQUE FORD | 4500 | Paratransit Services | 01-4500-06-7310-061-05-00-00000-00000 | 3/31/25 | Transmission Repair (Unit 7508) | \$5,401.18 |
| RTAP_01339 | FASTENAL COMPANY | 4300 | Maintenance | 01-4300-99-8640-051-03-00-00000-00000 | 3/31/25 | Gas-Powered Pressure Washer | \$1,667.38 |

TOTAL: \$371,636.28





Questions?





7. DBE Report



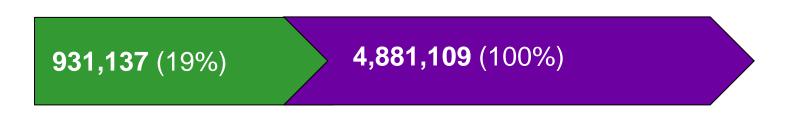


Contract Awards March 2025

\$4,881,109 in contracts were awarded

- \$931,137 was awarded to DBE firms.
- Of the DBE contracts \$931,137 was awarded to DBE/SBE Prime Contractors.

Total DBE participation (commitment) is 19%.







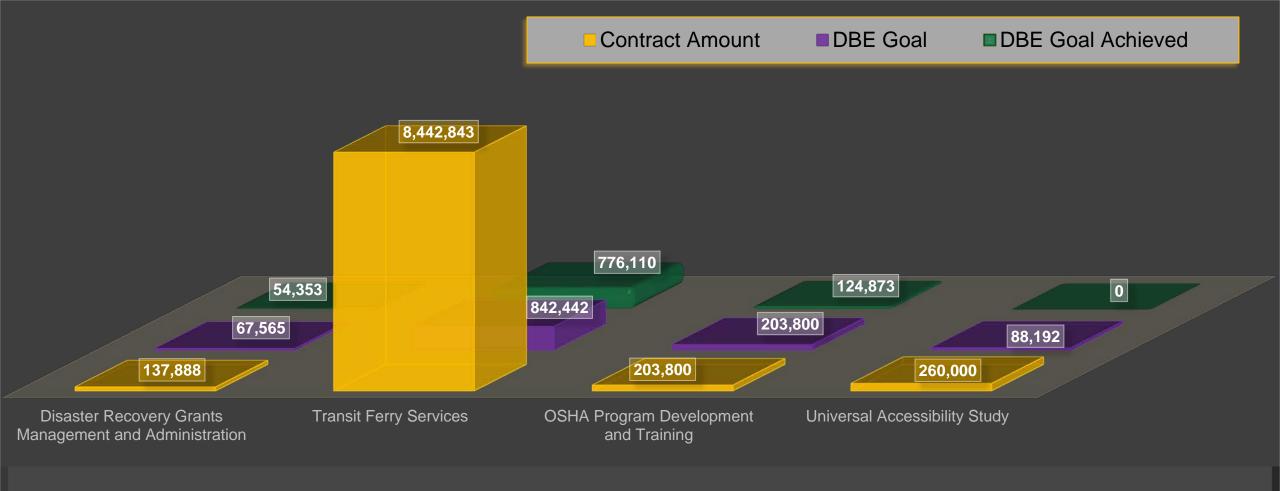
| Project | Contract Amount | DBE Goal | Payments Made to DBE | DBE Goal | % Goal Achieved | Tentative Completion Date |
|--|--------------------|-------------|----------------------------|-------------|--------------------|---------------------------------|
| Disaster Recovery Grants Management and Administration | \$137,888 | \$67,565 | \$54,353 | 49% | 39% | 6/2025 |
| Transit Ferry Services | \$8,442,843 | \$842,442 | \$776,110 | 10% | 9% | 1/2026 |
| OSHA Program Development and Training | \$203,800 | \$203,800 | \$124,873 | 100% | 61% | 5/2026 |
| Universal Accessibility Study | \$260,000 | \$88,192 | \$0 | 33.92% | 0% | 12/2025 |



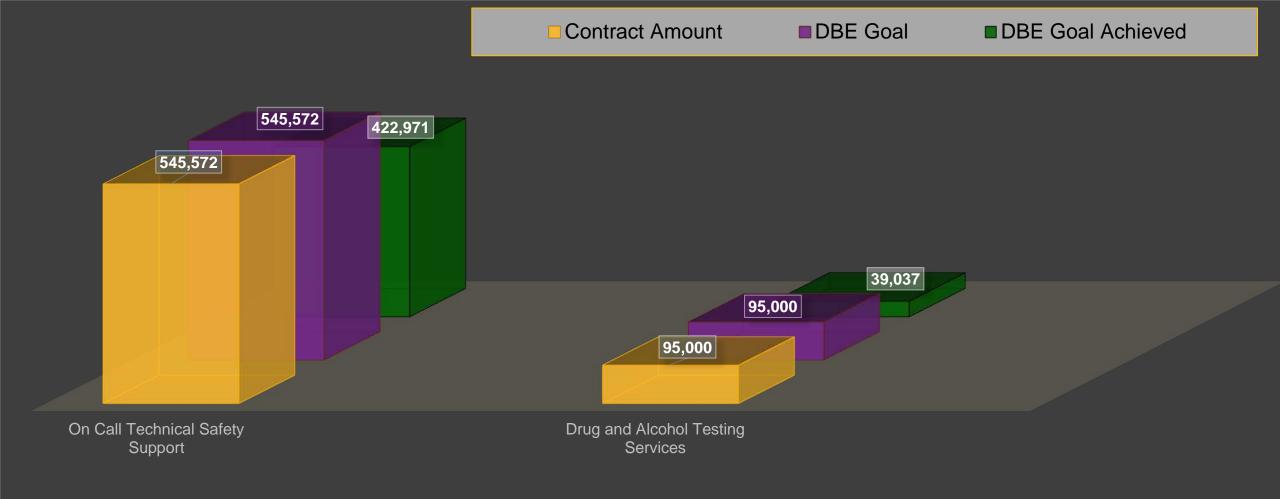


| Project | Contract Amount | DBE Goal | Payments Made to DBE | DBE Goal | % Goal Achieved | Tentative Completion Date |
|--------------------------------------|--------------------|-------------------|----------------------------|-------------|--------------------|---------------------------------|
| On Call Technical Safety Support | \$545,572 | \$545,572 | \$422,971 | 100% | 78% | 11/2025 |
| Drug and Alcohol Testing Services | \$95 <i>,</i> 000 | \$95 <i>,</i> 000 | \$39 <i>,</i> 037 | 100% | 41% | 9/2026 |













| Project | Contract Amount | SBE Goal | Payments Made to SBE | SBE Goal | % Goal Achieved | Tentative Completion Date |
|---|--------------------|-------------|----------------------------|-------------|--------------------|---------------------------------|
| Temporary Janitorial Services | \$1,928,000 | \$1,928,000 | \$1,810,005 | 100% | 99% | 3/2025 |
| Advertising Campaigns & Media Buying Services | \$400,000 | \$400,000 | \$226 <i>,</i> 864 | 100% | 57% | 2/2028 |
| Non-Advertisement Bus Shelters | \$858,210 | \$858,210 | \$598,023 | 100% | 70% | 3/2025 |
| Algiers Ferry Buildings Renovation | \$1,100,000 | \$1,100,000 | \$500,612 | 100% | 46% | 3/2026 |
| Website Services | \$300,000 | \$300,000 | \$116,662 | 100% | 39% | 5/2026 |



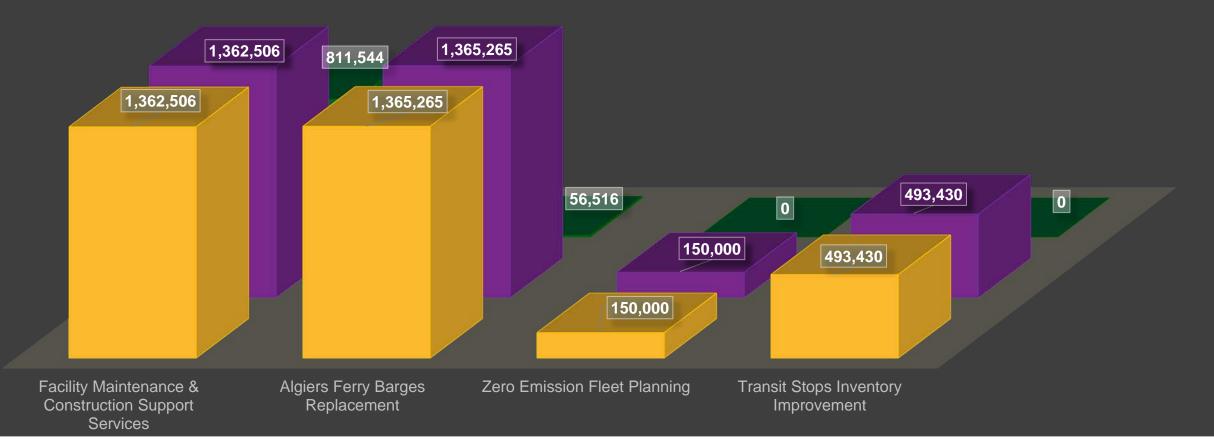


| Project | Contract Amount | SBE Goal | Payments Made to SBE | SBE Goal | % Goal Achieved | Tentative Completion Date |
|--|--------------------|-------------|----------------------------|-------------|--------------------|---------------------------------|
| Facility Maintenance & Construction Support Services | \$1,362,506 | \$1,362,506 | \$811,544 | 100% | 60% | 12/2023 |
| Algiers Ferry Barges Replacement | \$1,365,265 | \$1,365,265 | \$56,516 | 100% | 4% | 12/2025 |
| Zero Emission Fleet Planning | \$150,000 | \$150,000 | \$0 | 100% | 0% | 5/2025 |
| Transit Stops Inventory Improvement | \$493,430 | \$493,430 | \$0 | 100% | 0% | 1/2026 |













(Proposals due 4/24 at 1pm)

Upcoming DBE/SBE Projects

DRE/CRE Cool

| | DBE/SBE Goal |
|--|--------------|
| RFP 2024-012 Executive Coaching & Consultant Services (To be awarded at May Board Meeting) | 100% SBE |
| RFQ 2024-034 Climate Adaptive Transit Shelter Design (Technical Evaluation – 4/7/2025 at 2pm) | 18% DBE |
| RFP 2025-004 Exclusive Advertisement Rights (Technical Evaluation – TBD) | 24.35% DBE |
| RFQ 2025-008 Standard Operating Procedure Development (Technical Evaluation – TBD) | 34.61% DBE |
| RFQ 2025-009 Streetcar System Modernization Feasibility Study (Technical Evaluation – TBD) | 32% DBE |
| RFP 2025-010 Fare Collection System Upgrade Consultant | 22.3% DBE |





DBE/SBE Business Development Trainings

DBE Workshop: Proposal Writing 101: Bid Writing Techniques and Tips

The learning objective of this workshop is to provide small and disadvantaged business enterprise firms with the guidance they need to research and streamline the proposal response to win more business.

Tuesday, April 22nd 5:30 PM to 7:00 PM RTA Board Room, 2nd Floor 2817 Canal Street, New Orleans



DBE/SBE Outreach Events







Questions?





8. Chief Planning and Capital Project Officer's Report





Open Projects: Construction

2023 Shelter Installation

Contracting:

Engineer: Infinity Contractor: Pivotal Engineering Contracting Strategy: D/B/B

Project Costs:

Design: \$141,299 Construction: \$832,148


<u>Status:</u>

- All permits approved
- 15 of 16 sites completed
- 1 delayed for water leak

Schedule:

Construction NTP: September 2023

• Anticipated Substantial Completion: April 2025





Open Projects: Construction

Interim Hubs, Phase 2

Improve lighting, landscaping and seating at interim hubs at Main Library and N.O. East Library

Contracting:

Design: GoTech (downtown) Infinity (N.O. East) Construction: TEH

Project Budget:

Project: \$750,000

Schedule:

Construction Start: 12/4/24 Construction Completion: Downtown: Substantially Complete April 2025 downtown mural Spring 2025 for N.O. East

Status:

Lighting downtown complete N.O. East improvements



Board Action:

None currently





Algiers Ferry Buildings Renovation

Rehabilitate and modernize the 40-year-old Algiers Ferry Terminal for modern vessels and access, add Marine administrative offices, develop concessions/public space. Renovate Lower Algiers Maintenance Facility.

Contracting:

Engineer: Batture Contractor: TBD Contracting Strategy: D/B/B

Project Budget: Total: \$9,861,000 (80% grant funded)

Schedule:

Design NTP: January 2024 Construction Bid Release: April 2025 Construction Start: August 2025 Substantial Completion: August 2026

Status:

Bid package complete; routing for release









Algiers Ferry Barges Modernization Replace landing barges at Algiers Point and Lower Algiers with new, standardized design for interoperability between ferry landing locations.

Contracting:

Engineer: Infinity Engineering (On-Call A&E) Contractor: TBD Contracting Strategy: D/B/B

Project Budget: Total: \$13,670,000 (80% grant funded)

Schedule:

Design NTP: November 2024 Construction Bid Release: June 2025 **Construction Start: September 2025** Substantial Completion: June 2026

Status:

30% Schematic Design submitted and reviewed internally; costs concerns with steel prices to go up







Board Action:

None currently





Zero Emission Bus Pilot

Purchase of three (3) electric buses and charging infrastructure. Engineering is included in the purchase.

Contracting:

Engineer: Kimley Horn Contractor: New Flyer Contracting Strategy: Named partner (turnkey)

Project Budget:

Total: \$6,324,288 (77% grant funded)

Schedule:

NTP for Bus Procurement: October 2024 Infrastructure Design 100% complete: June 2025 Construction NTP: September 2025 Electric Bus Roll Out: Summer 2027

Status:

In-route charging site in N.O. East finalized Buses on order Begin detailed charging infrastructure site design



Board Action:

None currently





Resilient, Zero-Emission Fleet

Advance the conversion of bus fleet to zero emissions with 20 vehicles, resilient charging infrastructure, investment in workforce transition.

Contracting:

PM:CTE (Named partner)Design:Jacobs (Named partner)Charging Equipment:Heliox (Named partner)Construction:TBDVehicles:TBDWorkforce Dev:Delgado, IBEW (Named partners)





Board Action:

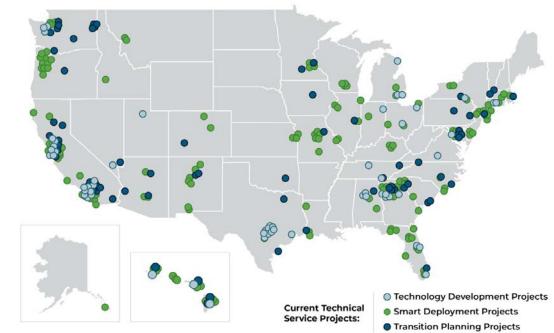
Award design contract (May)

Bus order (May/June) Key equipment order (June)

Center for Transportation and the Environment (CTE)

About CTE

- 30+ years experience
- \$3.8B+ portfolio
- 140+ active projects
- Zero-Emission transportation technologies
- Atlanta , Berkeley, Denver, St. Paul



What We Do

- Technology
 Development
- Transition
 Planning
- Advocacy
- Grant Writing as a Service
- Smart Deployment

CTE has assisted **more than 250** operators that have either deployed, or will soon deploy, **more than 1,400** zero-emission vehicles.





Project Overview

RTA is aiming to expand the fixed-route fleet of zero emission vehicles. This project includes the procurement of battery electric buses, depot and on route chargers, and a microgrid for charging resilience.

Battery Electric Bus

- 20 New Flyer 40' Battery Electric Buses (BEBs)
- Expanding fleet for more service

Infrastructure

- Depot/On-route charging Pantograph
- New Orleans East facility upgrades
- Microgrid

Workforce Development

- Collaboration with local colleges
- Apprenticeship Program





Project Goals

Fleet Electrification Timeline:

- Targeting implementation of the <u>20 buses by 2028</u>.
- Up to 50 BEVs in the next 5-10 years, with potential growth in technology

Operational Resiliency:

- Ensure Resiliency
- <u>Mitigate service disruption during power outages (especially during hurricane events)</u>
- Charging without grid power is a priority to ensure service continuity
- (Re)train maintenance staff in new technologies (build internal capacity)

Fleet Growth and Strategy:

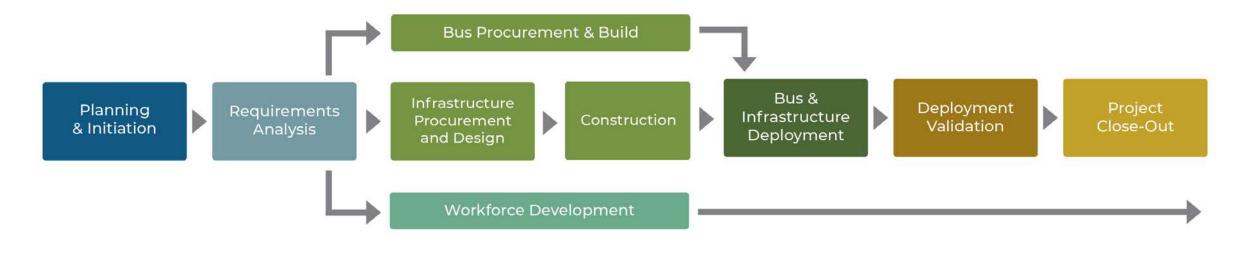
- Aim to have a better understanding of how to make future fleet decisions
- Inform future fleet purchases (number and technology)
- Gain operational flexibility between buses and bus schedule
- Use on-route charging to reduce operational limitations

Showcase Fleet Electrification Benefits:

- Demonstrate the value and potential of fleet electrification on a regional level.
- <u>Develop and support robust training programs at local institutions (Delgado and IBEW)</u>



Project Scope



Project Management, Administration, Reporting, and Control



Project Budget

| Category | Item Description | Budget | |
|-----------------------|-------------------------------------|--------------|--|
| Administration | RTA Project Administration | \$217,759 | |
| Professional Services | External Project Management (CTE) | \$731,000 | |
| Facility | Design and Engineering (Jacobs) | \$7,927,691 | |
| Bus | 20 Battery Electric Buses | \$31,217,086 | |
| Facility | Charging Infrastructure & Microgrid | \$36,616,947 | |
| Facility | Facility – PPE Tools and Equipment | \$250,000 | |
| Facility | Facility – Software | \$523,200 | |
| Workforce Development | Workforce Training | \$4,250,000 | |
| Total | | \$81,733,683 | |



Project Timeline

Q4 2024 – Q1 2025

- Planning and Initiation
- Requirements Analysis
- Technical Support

Key Milestones: Kick-off, Project Workbook (Charter), Bus and Route Modeling

Q1 2026 - Q4 2026

- Bus Build
- Infrastructure Design and Pre-Construction Phase
- CMAR Contractor begins

Key Milestones: 30% Design, CMAR Procurement, 75% Design, Guaranteed Maximum Price (GMP), Construction Work Packages (CWPs)

Q1 2025 – Q4 2025

- Requirements Analysis
- Bus Procurement
- Long-lead Equipment Procurement
- Infrastructure Procurement- Planning and Design

Key Milestones: Charger/Rate Modeling, BEB Bus Contract, A&E Contract, Delivery Method Development

Q1 2027 – Q4 2028

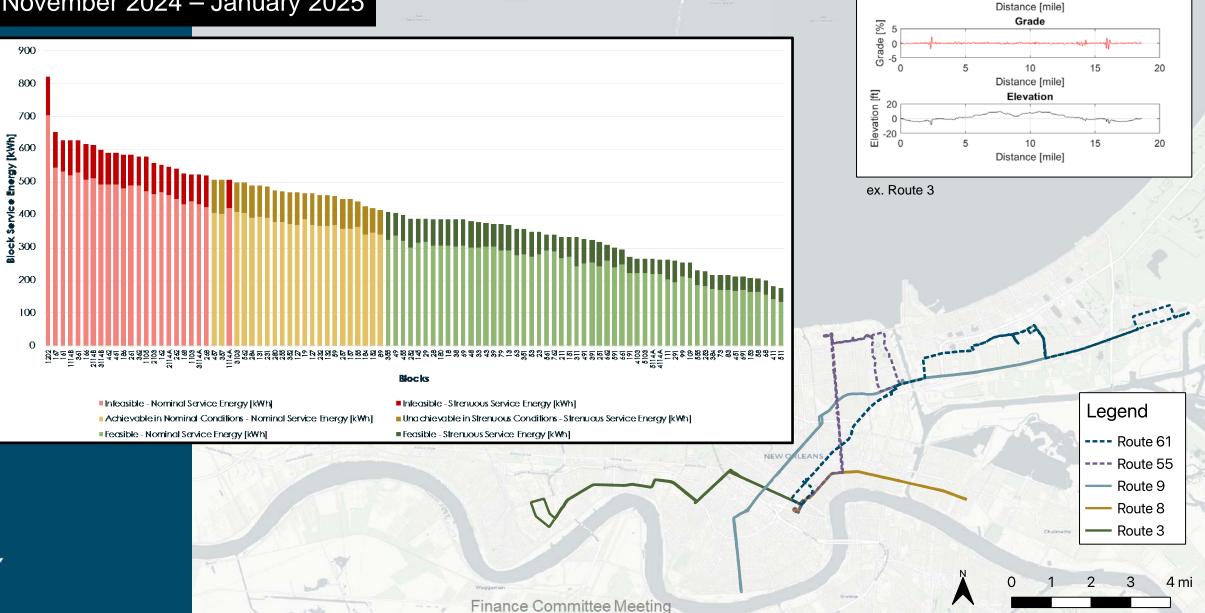
- Bus build
- Charger commissioning
- Bus delivery/acceptance
- Buses placed in revenue service
- Performance reporting (KPI)
- Workforce Development

Key Milestones: Bus and Infrastructure Commissioning, Ribbon Cutting, Buses in Revenue Service, Workforce Development curriculum/program initiation, Performance Reporting



Route Modeling

November 2024 – January 2025



[hdm]

20 or contraction of the second secon

40

0

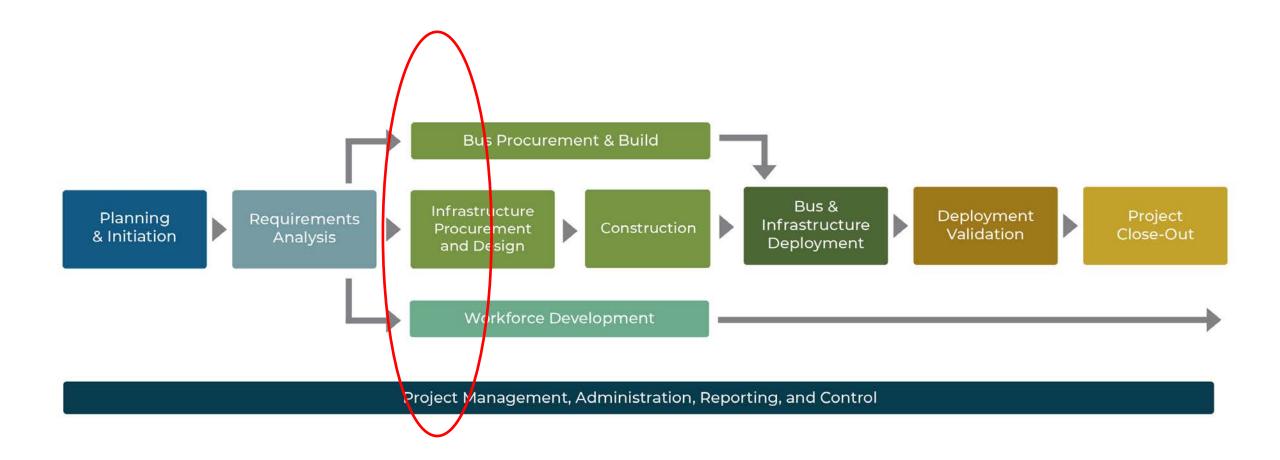
Speed

10

15

20

Next Steps







Open Projects: Plans/Studies

| Plan/Study | Scope | Status | Budget | Funding Source |
|---|---|--|-----------|----------------------|
| Universal Accessibility Study | Roadmap for access to all RTA services regardless of ability, implementation plan and evaluation framework | Standing up Advisory Committee | \$250,000 | Local (Operating) |
| Planning | Evaluate program delivery options Develop future fleet facility plan | Task 1 Complete Task 2 draft sent | \$180,000 | Local (Operating) |
| Transit Stop Inventory Update & Assessment | Update transit stops inventory and ADA compliance; develop improvement program; | Piloting survey w/ range of stop types | \$600,000 | Local (Operating) |





Open Projects: In Procurement

| Name | Number | Solicitation | Status | Budget |
|---|------------|--|---|------------------|
| Fare Modernization Initiative Consultant | 2022-IT-02 | RFQ for service related to: fare modernization plan; technology procurement; support implementation | Re-solicit underway | NTE \$876,000 |
| Climate-Adaptive Transit Shelter Design Services | 2023-FA-04 | RFQ for service related to: design and prototype Better Bus Stop shelter; | RFQ Closed: 12/19 Selection Cmte: 4/7 Board Action: May | NTE \$650,000 |
| Streetcar System Modernization Master Plan | 2025-PS-01 | RFQ for services related to: streetcar system existing conditions; roadmap for accessibility, technology, fleet | RFQ Closed: 3/21 Selection Cmte: TBD Board Action: May | \$1,000,000 |





Open Projects: In Development

| Name | Number | Scope | Status | Budget |
|---|------------|--|--|----------------------------------|
| Carrollton Double Crossover Replacement | 2019-FG-01 | Installation of special trackwork at end of St Charles streetcar | Re-bid for April 2025 | \$2,000,000 |
| All Stops Accessible, St Charles Streetcar | 2023-FL-04 | Upgrade 40 streetcar stops for ADA-compliance | Design RTP (On-call) release 4/2025 | \$6.9 million (total project) |
| Program Management Services (BRT + CIP) | n/a | PM/CM Support for Capital Program | Finalizing funding Release 4/2025 | On-call |
| Downtown Transit Center | 2015-FA-01 | 100% Design | RFQ release 5/2025 | \$33 million (total project) |
| BRT East-West Bank Corridor | /()// | 30% Design and environmental | RFQ Release 4/2025 | NTE \$4 million |





Grants / Funding Request

| Grant Program | Funding Request | Status | Federal Amount Awarded | Scope Request |
|--|--------------------|---------|------------------------------|--|
| Transit Oriented Development (TOD) Pilot Program | \$950,000 Fed | Awarded | Full amount | Develop TOD land-use regulations, station area plans and opportunity sites along BRT |
| | | | | |





Questions?





9. Procurements

A. Authorizations:

Pest Control Services25-033FY 2025 Trapeze Software Support25-040Carrollton Wheel Press Upgrade25-042

B. Ratifications:

Authorize to ratify contract award to Ron Turley Fleet25-041Management System





10. New Business





11. Audience Questions & Comments





12. Adjournment

